WWW.HYSTER.COM



### HEAVY DUTY FORKLIFT TRUCK PRODUCT BROCHURE



## H8-18XD SERIES

The Hyster<sup>®</sup> H8-18XD series has been developed, tested extensively, and refined to provide outstanding performance in pipe handling, general cargo, breakbulk, lumber, concrete, steel, oil & gas, produce and other heavy duty industries and applications.

The powertrain features an emission reduction package that includes cooled exhaust gas recirculation (EGR), a selective catalytic reduction (SCR) system for nitrogen oxide (NOx) reduction, a diesel oxidation catalyst (DOC) and a diesel exhaust fluid (DEF) delivery system.

Suited for applications where compactness and high manoeuvrability are vital, Hyster offers more than 20 models in this series with choices of 600mm, 900mm or 1200mm load centres in the 8-18 tonne capacity range.









# **BUILT TO BE TOUGH**

### MAST AND FRONT END DESIGN

The 2-stage mast and carriage are designed for heavy duty applications. A wider inner mast channel and relocation of the chains to the outside of the mast provides excellent forward visibility through the mast.

Robust mast design for the 8-18 tonne range incorporates decreased mast deflection and increased stiffness than comparable competitors' masts with overhead tilt.

The mast on the H8-18XD series incorporates a variable load roller lap design, which increases roller lap at the carrying height, resulting in reduced load roller forces. The overall lowered height is reduced while maintaining maximum lift height. Featuring maintenance free chain sheave bearings, the chains are located on the outside of the mast for increased forward visibility through the mast.

### **CARRIAGE & FORK OPTIONS**

The carriages are designed with a wide opening to increase forward visibility of the fork tips at ground level and most frequent loading heights. The top bar and side plates are manufactured from high strength steel. Greaseable load roller bearings help to remove wear particles from the roller body.

Full-rated capacity is provided with standard and apron style sideshift carriages. There is only a minimal de-rate on Dual Function Sideshift Fork Positioning (DFSSFP) carriages.

Pin type forks have longer shanks to spread load forces. Quick disconnect hook type forks or integrated forks (on specific models) are available for the DFSSFP carriage. Industry specific attachments are available — pin type forks are designed specifically for the wood industry, and a load back rest is also available.



#### HEAVY DUTY DRIVE AXLE

Hyster has incorporated robust and dependable drive axles in this series. The Kessler D61 drive axle is installed on the H8-18XD forklift models with wheelbases of 2700mm and 2900mm, and the Kessler D81 on all other models in the series (see technical guide). The Kessler D81 reduces truck width by 51mm (2") compared to previous models to allow for easier truck transportation if needed. Both axles are specifically designed for heavy duty materials handling applications.

Standard pin type carriage with mechanical fork locks

Standard pin type carriage with fork positioning

Dual function sideshift fork positioning carriage

Apron style sideshift carriage

Apron style sideshift carriage with fork positioning

### **SMALLER FOOTPRINT, GREATER CAPACITY**

Ideal for compact operating conditions, Hyster<sup>®</sup> offers 5 short wheelbase models with all of the features of the standard wheelbase models including masts, carriages and fork options.

- 2,700mm, 2,900mm and 3,500mm short wheelbase models offer compact size with excellent manoeuvrability.
- Shorter wheel base design does not compromise fuel tank capacity, hydraulic tank capacity, travel speeds, or key performance characteristics.





HYSTER 16-12

24

## LOW MAINTENANCE. HIGH PERFORMANCE.

The Hyster<sup>®</sup> H8-18XD series trucks are designed with the service technician in mind. Gull-wing hoods provide quick access to key components, and daily checks don't require tilting the cab. A tilting cab provides easy access to hydraulic components in seconds. Galvanised, broad, slip-resistant running boards and placement of after treatment on the outside of the truck foster quick daily checks, while a large access bay enables easy radiator cleaning.




- High capacity cooling system is designed for high temperature ambient conditions up to 45°C (113°F)
- Cooling cores, which have increased in size by 20% compared to previous series, are packaged such that cool overhead air is drawn in and channelled across cores
- Louvred cooling fins for maximum air flow to radiator
- Fan diameter increased compared to previous series reducing fan RPMs during normal use providing lower noise levels and fuel consumption.
- Ample space in front of cooler cores enables effective manoeuvring of service tools and equipment during service checks
- Easier to clean than stacked radiator configurations
- Increased transmission cooler capacity compared to prior generation enables greater transmission clutch pack service life

### LONGER SERVICE INTERVALS

Major engine and drivetrain components are engineered to operate on 500-hour service intervals. Hydraulic oil changes can occur every 3,000 hours, and up to 10,000 hours with hydraulic fluid sampling, helping to keep the truck in operation with longer intervals between oil changes or servicing. This contributes to decreased downtime and helps boost machine productivity. A hydraulic sight gauge makes at-a-glance fluid level checks easier.

### AUTOMATIC GREASING SYSTEM

Optional automatic greasing system provides greasing of the mast tilt pins, frame tilt pins, steer axle spindles, and tie-rods, and load rollers on the outer mast simplifying the routine truck maintenance. Wheel bearings permanently run in an oil bath eliminating greasing maintenance intervals and increasing overall component life.



Quad-core configuration enables efficient cooling







### **ON-BOARD DIAGNOSTICS**

CANbus on-board diagnostics in an automotive-style layout with fuses centrally located on the side console provide easy servicing and troubleshooting. Error codes are provided on the integrated performance display for quick and effective identification of service items while enabling rapid implementation of remedies, reducing downtime and reducing the mean time for repairs.

### AFTER TREATMENT

With the relocation of the after treatment unit to the outside of the forklift (plus the addition of a temperature sensor to control fan airflow over the engine), the overall engine compartment temperature has decreased by 25-30 degrees Celsius. This allows for easier access for maintenance and improved heat rejection.





After treatment access with vent (top) and without vent (bottom)

#### **FUSE WARNING LIGHTS**

With the press of a button, an LED light next to the fuse itself will identify the broken fuse. Without fuse warning lights, each fuse would need to be looked up individually by number, or each fuse would require removal one by one (trial and error) to determine which is broken.



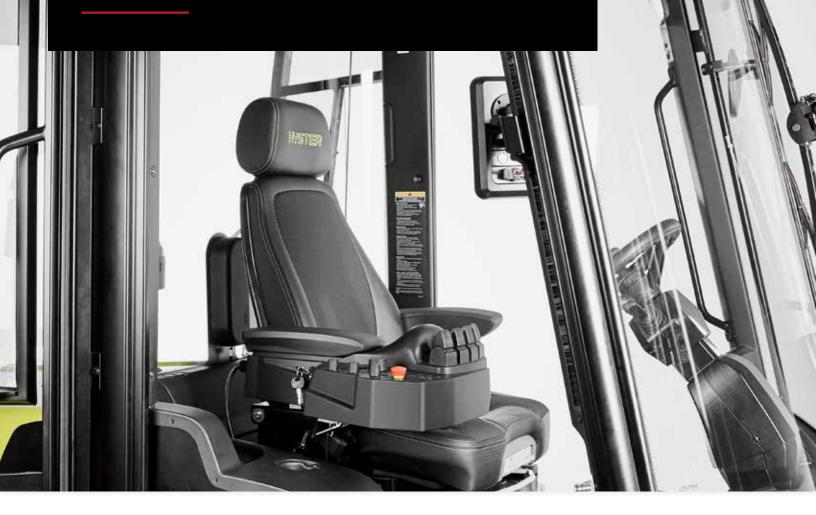
### ADJUSTABLE MAXIMUM STEERING ANGLE

Tyre repair and replacement is the second largest cost of operational expense. With this industry exclusive feature, the customer can adjust steering behaviours:

- Maximum steering angle gives freedom of manoeuvrability in applications where it is required (default configuration).
- Reduced steering angle decreases friction resulting in reduced tyre wear and cost in applications which do not require high maneuverability.



## HYSTER MAKES OPERATOR Comfort a priority



#### **CAB COMFORT**

With the largest cabin entry area in the industry, the operator cabin on the Hyster H8-18XD series provides ample space for operators of any size to easily and more comfortably enter and exit the cabin. Once inside, operators enjoy the comfort of a spacious cockpit style cabin that keeps all truck information and controls within reach.

The ergonomically designed, seat-mounted control arm is fully adjustable and includes a wrist cushion and TouchPoint<sup>™</sup> mini-levers to help reduce fatigue when operating the hydraulics. The reliable CANBUS controls for all main components and modular design of the control arm makes it possible to cover almost any possible truck configuration while being easily serviceable. The 7" full color, touchscreen Integrated Performance Display tracks all truck activity, allows for easy access to change or calibrate truck settings and is integrated with Hyster Tracker<sup>™</sup> telemetry system. The display also offers high-level onboard diagnostics allowing for advanced and quick troubleshooting.

A variety of seat configurations are offered to suit operator preference including mechanical or air suspension, cloth or vinyl cover, lumbar support and ventilated or heated seats. The air conditioning system can be pre-set for automatic climate control and the unique high and rear louvres provide direct air flow toward the operator.

### FORWARD AND REARWARD VISIBILITY

Open carriage design, mast chains mounted on the outside of the mast low cowl and increased space between mast channels and valve block location enable enhanced forward view of fork tips at travel and load height.

Curved, scratch resistant, tempered glass front and rear windshields, armoured glass top window and one piece steel-framed glass doors provide operators with excellent all-around visibility. On the exterior, sloping counterweights enhance visibility of steer tyres for improved manoeuvrability and reduced tyre scrubbing.



The operator has a clear view of the fork tips when in the operator seat





### **AUTO-SHIFTING TRANSMISSION WITH TRUE INCHING**

These trucks are equipped with proven and reliable ZF 3-speed auto-shift transmissions paired with Cummins engines to provide true inching capability and not declutch like some competitors' trucks. Equipped with an inching brake pedal that when depressed part way permits the truck to move forward and back in a slow controlled manner and allows high-speed hoist at low ground speed. The auto-shift transmissions enable smooth shifts that enhance the longevity of the drivetrain and operator comfort by reducing jolt, translating into better controllability, and less operator fatigue.



### **MORE VALUE FOR LOWER COST OF OWNERSHIP**

### INTEGRATED SYSTEMS DESIGN

Both the Tier 4 Cummins QSB 6.7L engine and the QSB 4.5L engine are paired with the ZF WG-161 transmission. (The optional Cummins QSB 6.7L Tier 3 engine package is available only within the 2900mm-3750mm wheelbase variants.) Innovative ECO mode provides good fuel economy to match the productivity required for the application.

### **ON-DEMAND HYDRAULICS**

The Hyster<sup>®</sup> load sensing hydraulic system delivers flow only when required. A variable displacement pump, capable of more oil displacement even at low pump speeds, means the engine can run at lower speeds. The system consumes up to 10% less fuel and produces less heat than a typical fixed displacement hydraulic system.

### **OPTIONAL EMPTY SEAT ENGINE SHUTDOWN**

After an operator leaves the seat, the truck automatically shuts down. Factory preset to 15 minutes, the setting is easily adjustable within a 3-15 minute window by the customer.

### **ON-DEMAND COOLING**

- Features proportional hydraulic driven cooling fan which draws power only when cooling is required, unlike direct drive fans which draw high levels of power at all times.
- Reduces accessory loads on the powertrain, consumes less fuel and lowers noise levels.

### **AUTOMATIC THROTTLE-UP**

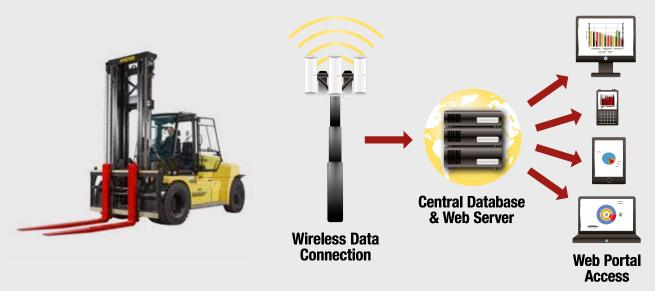
Automatic throttle-up provides automatic response to lift and tilt inputs from the operator when the lift lever or joystick is activated while the truck is in neutral. A single-touch lever or joystick-controlled rev-up keeps the engine in the most efficient range, delivering good fuel economy.

### **OPTIONAL TRACTION SPEED LIMITER**

Unconditional traction speed limiter is factory pre-set to 16 km/h to suit varying site limitations. Loaded traction speed limiter limits traction speeds when a specified load weight is sensed on the forks. Factory pre-set to 16 km/h and activates at 10% rated load. Traction speed limiter settings are adjustable by your Hyster<sup>®</sup> dealer.

### HYSTER TRACKER<sup>™</sup> - WIRELESS ASSET MANAGEMENT

Take your fleet operation to the next level with wireless asset management from Hyster, standard on all Hyster Big Trucks. Hyster Tracker<sup>™</sup> provides a scalable solution for fleets. From monitoring truck utilisation to limiting operator access, Hyster Tracker<sup>™</sup> allows you to track your fleet at your fingertips.







**Hyster Pacific** 

1/23 Rowood Road, Prospect NSW 2148 Tel: +61 (2) 9795 3800 Fax: +61 (2) 9792 8484

#### Hyster Asia

16 Tuas Avenue 20, Singapore 638827 Tel: +65 6863 3387 Fax: +65 6863 3349

Visit us online at www.hyster.com

© Hyster Asia Pacific 2023. All rights reserved. HYSTER, 🗒 and Strong Partners. Tough Trucks are trademarks of Hyster-Yale Group, Inc. Specifications and details in this brochure are subject to change without prior notification. Please consult with your Hyster dealer for the most up to date information and to confirm exact capacities.